

PAL Electronics systems ltd.

www.pal-es.com

www.facebook.com/palcontrol

Pal Gate 4G-GB-WR

Is a 4G network system that opens automatic gates, garage doors, electric locks and roadblocks via an application, remote control and an Internet interface *. It enables complete and secure control of the unit such as:

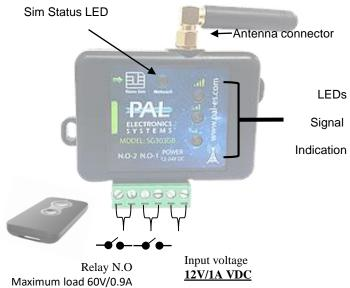
- · Administrators set up.
- Add and remove users (unlimited**).
- · Add up to 4000 remote control via the web interface.
- Set up relay time.
- · Real time log reading on system usage.

System features and benefits:

- Internet interface management ability .*
- · Very small physical size 70X50 mm.
- 4 indicator LED lights (active SIM + 3 reception indicator)
- · Multiple administrators and authorized users can be configured for optimal control.
- There is no limit to the number of managed systems.
- Operating temperature range: -30 ~ +85°C Ambient
- *by Payment

LEDs key

LEDs	Meaning
Fast flashing of the SIM light	System is booting
Slow flashing of the SIM light	Module is looking for a cellular network
2 blinks and break	connecting to the Internet process
Four short flashing of the Sim	Connecting to the PAL interface
Sim is stable	System ready
Signal light No. 1 is on	Low signal
Signal light No. 2 is on	Good signal
Signal light No. 3 is on	Very good signal



Setting up a remote control in the unit

The actions are carried out via an Internet interface, such as:

Insert remote control, delete remote control, setting groups, assigning days, selecting relay to open, and more - are carried out via an Internet interface only (for details, contact the installer).

System settings by the app:

Primary Login:

This application must be first installed from the App Store / Google play by searching for the name PalGate or scan this QR Code for direct link.







PAL Electronics systems ltd.

www.pal-es.com

www.facebook.com/palcontrol

After adding the details

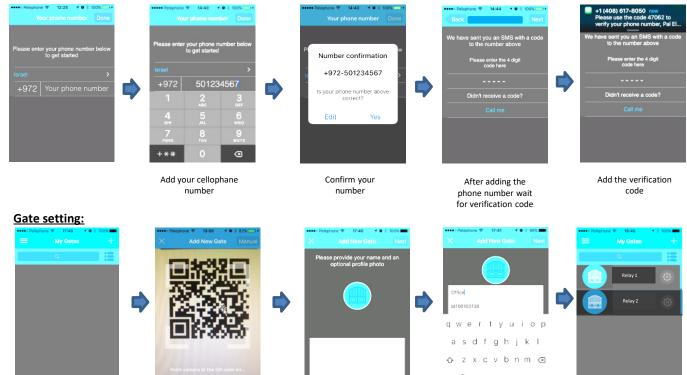
(relay 1 and 2) click next

The gate (relay 1 and 2)

will appear on my gates

Run the application and to act according to the instructions:

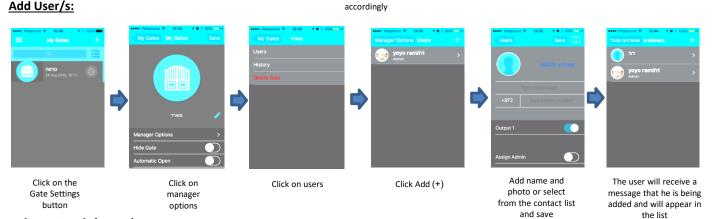




Add User/s:

Click the + button to

add Gate



Device details -Serial

number and code are

printed on the device and should be added

Important Information:

- Installation at the gate (inside each metal cabinet) must be installed when connected to an external antenna (an antenna outside the cabinet).
- Requires stable power supply source preferably DC transformers.

Scan barcode or add

manually

- Avoid installation in metal boxes.
- Protect the unit from humidity and insect infiltration.
- The system works via a cellular network using 4G technology. In addition, the system's performance is dependent on the existence of coverage for a 3G service. Pal Electronics Systems Ltd. is not an end-user to cover the service of the cellular networks. The customer is responsible for ensuring that there is cellular network reception using 3G technology.